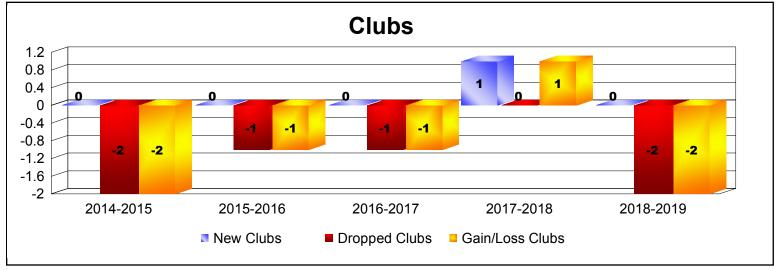
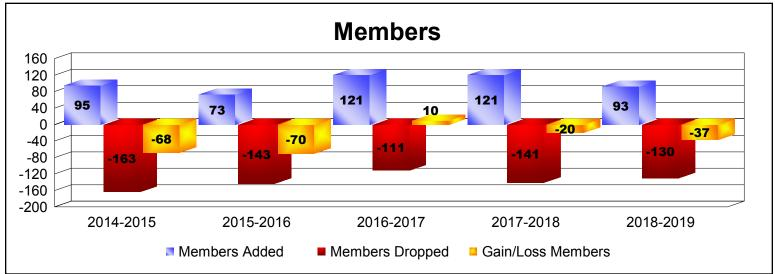
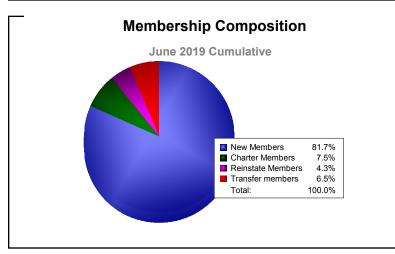
District 14 C

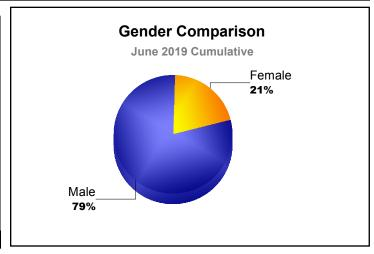
As of June 2019 Cumulative

Year	New Clubs	Dropped Clubs	Gain/ Loss Clubs	New Members	Charter Members	Reinstate Members	Transfer Members	Total Member Added	Total Members Dropped	Gain/ Loss Members
2014-2015	0	-2	-2	75	1	4	15	95	-163	-68
2015-2016	0	-1	-1	67	0	2	4	73	-143	-70
2016-2017	0	-1	-1	114	0	2	5	121	-111	10
2017-2018	1	0	1	89	26	3	3	121	-141	-20
2018-2019	0	-2	-2	76	7	4	6	93	-130	-37
Average	0	-1	-1	84	7	3	7	101	-138	-37









MBR0065 Page 1 of 1 10/3/2019 3:06:54PM